

0

0

## Albuquerque Police Department Grime Trends n Abuquerque

Prepared By: Deputy Chief J.J. Griego Management Services and Support Bureau Albuquerque Police Department Albuquerque, New Mexico Nov. 8, 2022

0

### Analysis of NIBRS Group A Crimes Mid-Year 2022 0

# Introduction & Data Disclaimers

In 2018, the Albuquerque Police Department (APD) began reporting its annual crime statistics using the Federal Bureau Of Investigation's National Incident-Based Reporting System (NIBRS). NIBRS is the most current national framework for reporting crime and replaces the FBI's Summary Reporting System (SRS). This change is important because, compared to SRS, NIBRS provides more comprehensive and detailed information about crimes against person, crimes against property and crimes against society occurring in law enforcement jurisdictions across the county.

The data in this report is based on the official data that APD sends to the FBI. But it is important to note that the numbers in this report differ slightly from the numbers published in the FBI reports. This is because APD sends NIBRS data to the FBI on a regular basis and this data is based on the reports available at that point in time. The APD's crime data system is dynamic and additional information may be added or refined after the data are sent to the FBI. Although the FBI updates its data bases regularly, it does not update published reports.

The data in this report were obtained from APD's legacy Tiburon RMS computer system as well as the new Mark43 RMS system. Crime statistics in future reports will differ somewhat from these statistics because this report is also based on a fixed point in time.

Finally, the numbers in this report can't convey the damage that crime causes to its victims and to the community. Nor can the numbers convey the courage and dedication of the men and women of the Albuquerque Police Department who do their best to keep our city safe.

#### FBI National Incident-Based Reporting System Group A Crimes (Current Reporting Framework)

Crimes Against Persons Assault Offenses
Assault Offenses
Homicide Offenses
Human Trafficking Offenses
Kidnapping/Abduction
Sex Offenses
Crimes Against Property
Arson
Bribery
Burglary/Breaking & Entering
Counterfeiting/Forgery
Destruction/Damage/Vandalism of Property
Embezzlement
Extortion/Blackmail
Fraud Offenses
Larceny/Theft Offenses
Motor Vehicle Theft
Robbery
Stolen Property Offenses
Crimes Against Society
Animal Cruelty
Drug/Narcotic Offenses
Drug/Narcotic Violations
Drug Equipment Violations
Gambling Offenses
Betting/Wagering
Operating/Promoting/Assisting Gambling
Gambling Equipment Violations
Sports Tampering
Pornography/Obscene Material
Prostitution Offenses
Prostitution Offenses Prostitution
Prostitution Offenses Prostitution Assisting or Promoting Prostitution
Prostitution Offenses Prostitution

## How The FBI NIBRS and SRS **Reporting Requirements Differ**

Part 1: Violen
Murder and n
Rape
Robbery
Aggravated as
Part 1: Proper
Burglary
Larceny-theft
Motor vehicle
Arson

Please note that many of the NIBRS crime category labels say "offenses." These categories include subcategories which are detailed in the following slides.

**FBI Uniform Crime Reports Part 1 Crimes** (Old Reporting Framework)

t Crimes

nonnegligent manslaughter

ssault

rty Crimes

e theft

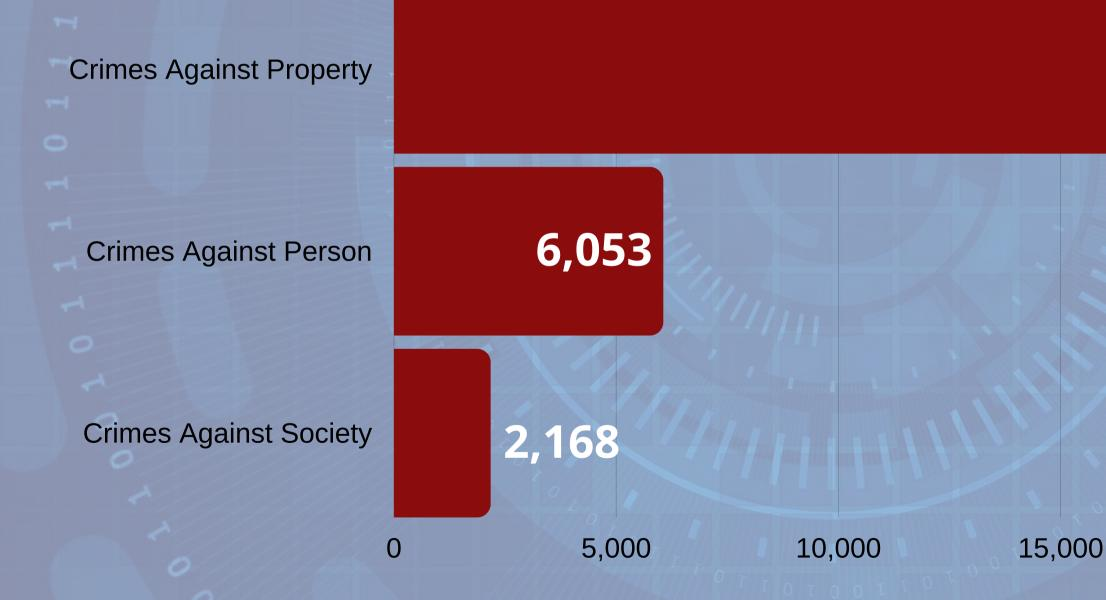


0

0

### Albuquerque Police Department 2022 Mid-Year

# NIBRS Group A Crimes By Category



#### 22,287

20,000

25,000



Mid-Year 0 5,000 10,000

0

0

15,000

# Crimes Against Property



0

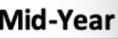


25,000

0

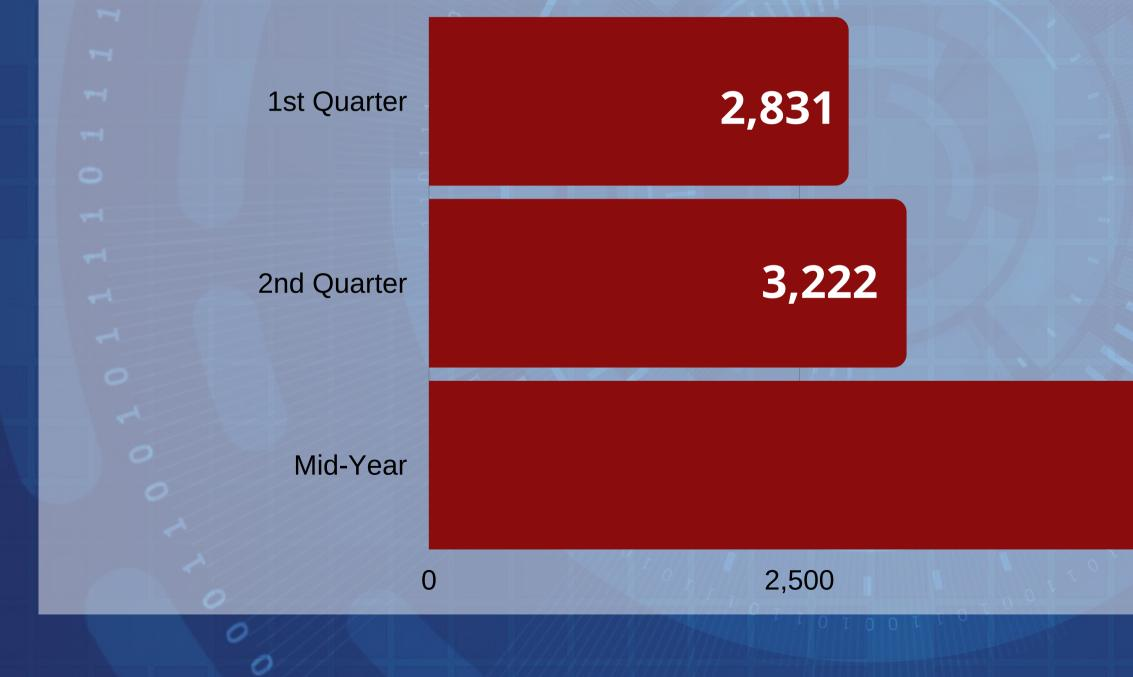
20,000

	2022 1st Quarter	2022 2nd Quarter	2022 N				
<b>Crimes Against Property</b>	10,967	11,320	22,287				
Arson	25	19	44				
Bribery	2	3	5				
Burglary/Breaking & Entering	1,005	1,173	2,178				
Counterfeiting, forgery	99	103	202				
Destruction/Damage/Vandalism	2,316	2,491	4,807				
Embezzlement	57	39	96				
Extortion/Blackmail	10	16	26				
Fraud Offenses	1,045	1,024	2,069				
Larceny/Theft Offenses	4,196	4,489	8,685				
Motor Vehicle Theft	1,532	1,481	3,013				
Robbery	561	388	949				
Stolen Property	118	94	212				



2022 Mid-Year NIBRS Group A Crimes 2 Against Property Summary

#### Albuquerque Police Department 2022 NII Crimes Against A Person



0



0

0



5,000

7,500

0

0

## 2022 Mid-Year NIBRS Group A Crimes Against Person Summary

0

0

0

 $\bigcirc$ 

	2022 1st Quarter	2022 2nd Quarter	2022 Mid-Year
Crimes Against Person	2,831	3,222	6,053
Agg Assault	1,002	1,162	2,164
Intimidation	84	75	159
Simple Assault	1,489	1,716	3,205
Murder Non-Negligent	26	31	57
Negligent Manslaughter	0	1	1
Kidnapping/Abduction	92	102	194
Sex Offenses	138	135	273



0

0

0

500

1,000

# Crimes Against Society



0

 $\mathcal{O}$ 

0



1,500

2,000

2,500

0

0

### 2022 Mid-Year NIBRS Group A Crimes Against Society Summary

0

 $\circ$ 

0

	2022 1st Quarter	2022 2nd Quarter	2022 Mid-Year
<b>Crimes Against Society</b>	1,081	1,087	2,168
Drug/Narcotics Offenses	365	408	773
Weapons Law Violations	699	658	1,357
Pornography/Obsene Material	11	11	22
Prostitution Offenses	2	1	3
Animal Cruelty	4	9	13